

LearningGames®

Are playful adult-child interactions

They are fun, simple and go back and forth between partners.

Lets get started

Produced by Joseph Sparling Craig T. Ramey Collette Tayler





Hold your baby close. Name any part of your face she touches.



ACTIVITY 2

Talk from a distance so he will want to turn and find your voice





Let her watch a noise-making toy go out of sight – then immediately let her see it again.




ACTIVITY 4

Give her a big smile when she grabs your scarf.





Use words and objects to say what will happen next. He will begin to think about the next event.



ACTIVITY 6

Put a picture on a box. Turn it.







Step 1

Step 2

Step 3

Later, add another picture.







Step 1

Step 2

Step 3




Use imitation to help her learn an action.



ACTIVITY 8

Do something while you are saying the word for it.





Let your child match shapes and sizes.



Begin by using just 3 things at a time – 2 of the same shape or size and 1 different. Use larger numbers when your child is ready.

ACTIVITY 10


Let your child match colours.



Begin by using just 3 things at a time – 2 of the same colour and 1 different. Use larger numbers when your child is ready.



Describe the marks he makes on paper.



ACTIVITY 12

Play with items that can be arranged in order – or nested.







Use natural items.



Cut a circle apart.

Talk about it as she puts
the pieces back together.



Later try other shapes. Also try more pieces.

ACTIVITY 14

Give your children practice in cooperating and taking turns. Play with just 2 children.



Move the target farther away as they gain skill in throwing.



Watch her build. Copy her pattern. Say what you are doing.



Another time, let her copy you.

ACTIVITY 16

Together plant some seeds. Talk about growth and change.





Let your child make a print with his hand. Use several colours.



Tell him that no one else has a print exactly like his.

ACTIVITY 18

Teach him a process. Let him explain it to someone else.





Ask yourself: Am I doing these things?

I find times during the day for LearningGames®	
I play at least 1 game per day, and often more	
I change the games a little each time we play – to keep them interesting	

To inquire about additional copies of the publication, contact: 3a-info@unimelb.edu.au

Learning Games®



Page 12 of 12

Credits

- Activity 1: Photo from NT LearningGames® (Birth 6 months), Darwin, NT.
 Copyright 2013 by NT Government and Teaching Strategies, LLC.
 Reprinted with permission.
- Activity 2: Photo from The Creative Curriculum® LearningGames® (Birth-12 months), by J. Sparling, I. Lewis & D. Dodge, 2008, Washington, DC: Teaching Strategies, LLC. Copyright 2008 by Teaching Strategies, LLC. Reprinted with permission.
- Activity 5: Photo from The Creative Curriculum® LearningGames® (Birth-12 months), by J. Sparling, I. Lewis & D. Dodge, 2008, Washington, DC: Teaching Strategies, LLC. Copyright 2008 by Teaching Strategies, LLC. Reprinted with permission.
- Activity 7: Photo from Yappera Children's Services, 2010. Reprinted with permission.
- Activity 8: Photo from The Creative Curriculum® LearningGames® (12-24 months), by J. Sparling, I. Lewis & D. Dodge. 2008, Washington, DC: Teaching Strategies, LLC. Copyright 2008 by Teaching Strategies, LLC. Reprinted with permission.
- Activity 9: Photo from The Creative Curriculum® LearningGames® (12-24 months), by J. Sparling, I. Lewis & D. Dodge. 2008, Washington, DC: Teaching Strategies, LLC. Copyright 2008 by Teaching Strategies, LLC. Reprinted with permission.
- Activity 11: Photo from The Creative Curriculum® LearningGames® (12-24 months), by J. Sparling, I. Lewis & D. Dodge. 2008, Washington, DC: Teaching Strategies, LLC. Copyright 2008 by Teaching Strategies, LLC. Reprinted with permission.
- Activity 12: Photo from The Creative Curriculum® LearningGames® (12-24 months), by J. Sparling, I. Lewis & D. Dodge. 2008, Washington, DC: Teaching Strategies, LLC. Copyright 2008 by Teaching Strategies, LLC. Reprinted with permission.

- Activity 13: Photo from The Creative Curriculum® LearningGames® (36-48 months), by J. Sparling, I. Lewis & D. Dodge. 2008, Washington, DC: Teaching Strategies, LLC. Copyright 2008 by Teaching Strategies, LLC. Reprinted with permission.
- Activity 14: Photo from Yappera Children's Services, 2010. Reprinted with permission.
- Activity 16: Cover photo from The Creative Curriculum® LearningGames® (36-48 months), by J. Sparling, I. Lewis & D. Dodge. 2008, Washington, DC: Teaching Strategies, LLC. Copyright 2008 by Teaching Strategies, LLC. Reprinted with permission.
- Activity 17: Photo from NT LearningGames® (36-48 months), Darwin, NT. Copyright 2014 by NT Government and Teaching Strategies, LLC, reprinted with permission.
- Activity 18: Photo from The Creative Curriculum® LearningGames® (48-60 months), by J. Sparling, I. Lewis & D. Dodge. 2008, Washington, DC: Teaching Strategies, LLC. Copyright 2008 by Teaching Strategies, LLC. Reprinted with permission.

© 2015 University of Melbourne and Joseph Sparling